

Published by Al-Nahrain College of Medicine P-ISSN 1681-6579 E-ISSN 2224-4719 Email: iraqijms@colmed.nahrainuniv.edu.iq http://www.colmed-alnahrain.edu.iq http://www.iraqijms.net Iraqi JMS 2023; Vol. 21(2)

# Components of *Aloe vera*, Therapeutic Uses and Biological Effect in The Human: A Review

#### Hiba S. Jassim MSc

Dept. of Chemistry and Biochemistry, College of Medicine, Al-Nahrain University, Baghdad, Iraq

#### Abstract

The oldest known medicinal plant, *Aloe vera*, is the ideal dietary supplement because it contains high levels of minerals and vitamins. Because of its antibacterial and antifungal properties, *Aloe vera* can also be used to restore the micro flora in the digestive tract, clean the liver and spleen, and strengthen the immune system. As a result, *Aloe vera*, is analgesic, antibacterial, anti-diabetic, and antioxidant characteristics, is utilized widely as a medicinal agent for its therapeutic, immune-regulatory, and neuroprotective effects around the world.

Aloe leaves can be broken down into two basic components: the tasteless, colorless gel that is found inside the leaf and the latex a bitter yellow liquid that is located beneath the leaf's epidermis. The parenchymal tissues of the plant's leaves are separated from the gel or juice, which is a transparent, viscous substance. The second component, yellow sap or latex, is an active cathartic medicinal compound known as aloe that is found in the per cyclic tubule cells. They both contain a range of biologically active substances.

Aloe is a plant that is used commercially to make pills, sprays, ointments, lotions, liquids, beverages, jellies, and creams.

The purpose of this article was to review the available literature and information on the health benefits of *Aloe vera* and its Products.

Keywords Aloe Vera, mineral composition, anti-inflammatory, advantages in health, medicinal properties

**Citation** Jassim HS. Components of *Aloe vera*, therapeutic uses and biological effect in the human: A review. Iraqi JMS. 2023; 21(2): 154-160. doi: 10.22578/IJMS.21.2.1

List of abbreviations: ALV = Aloe vera, BC = Before Christ, CR = Congo red

#### Introduction

I or thousands of years, Aloe vera (ALV) has been used in folk medicine for a number of treatments due to its therapeutic properties, particularly when administered topically. According to an Egyptian papyrus, one of the earliest plants known, humans used it for the first time about 3500 BC<sup>(1)</sup>, ALV is a plant that is referred to as of the "plant immortality." The Xanthorrhoeaceae family, which is well-known for its squishy or watery leaves <sup>(2)</sup>.

ALV recommended medical applications are based on both historical and customary usage as well as an examination of current pharmacological and toxicological studies <sup>(3)</sup>.

Phytochemistry of ALV gel has revealed the presence of more than 200 bioactive chemicals. ALV gel is extracted from its leaves and appropriate processing techniques are needed for stabilization as well as preparation of the end products <sup>(4)</sup>.

ALV, a Liliaceous family member <sup>(5,6)</sup> is a perennial succulent known as the miracle/healing plant or the silent healer, with turgid lace-shaped green leaves <sup>(7)</sup>. ALV is a plant that grows to a height of about 60-100



cm and has very little stems or stemless ALV leaves.

Due to ALV abilities of calming, purifying, and supporting the body in maintaining healthy tissues, it has been used since the dawn of time to facilitate the smooth operation of the gastrointestinal tract <sup>(8)</sup>.

Known as proteins or glycoproteins of plant or animal origin, lectins attach to particular sugar moieties on the surfaces of cells and have a variety of intriguing features as tools for Numerous biological biochemistry. and pharmaceutical properties of Aloe vera, including immunomodulatory, mitogenic (antiinflammatory), and burn healing, have been attributed to the lectin <sup>(9)</sup>.

ALV contains 75 potentially active constituents, including Essential amino acids, anthraquinone, minerals, lignins, sugars, salicylic acid and folic acid <sup>(10,11)</sup>.

ALV gel has pH 4.4-4.7, consists primarily of water (98.5%) and polysaccharides vitamins and enzymes, sterols <sup>(10-12)</sup>.

More than 200 bioactive compounds have been found in *Aloe vera* gel via phytochemistry. ALV gel is harvested from the plant's leaves, and the final products must be stabilized and processed using the proper methods <sup>(4)</sup>.

#### Properties of Aloe vera

Family: Liliaceae

Botanical Name(s): *Aloe barbadensis, Aloe indicia, Aloe barbados,* ALV <sup>(8)</sup>.

#### **Biological components**

ALV latex and gel contain physiologically active substances with biological effects that can act alone or in combination <sup>(1)</sup>. The bitter, yellow-brown latex, also known as ALV juice, leaf exudate, sap, or aloes, is found in the middle layer and arises from the cells next to the vascular bundles <sup>(9)</sup>. ALV gel is taken from the leaf's innermost core, where parenchymal cells serve as a storage mechanism for water and other nutrients <sup>(5)</sup>, has pH (4.4-4.7) consists primarily of water (98.5%), polysaccharides, enzymes and vitamins <sup>(12)</sup>. The amino acids

included in ALV gel are valine, cysteine, isoleucine, glutamic acid, aspartic acid, glycine, lysine, phenylalanine, serine, arginine and threonine <sup>(13)</sup>.

Based on the shells of *Aloe vera* leaves, it was employed as a novel agricultural adsorbent for the affordable removal of Congo red (CR), a dye that is carcinogenic, from aqueous solutions <sup>(14)</sup>.

Also, aloe juice contains approximately 23 polypeptides, which aid in the control of a wide range of immune system diseases and disorders. Polypeptides, as well as anti-tumor agents Aloe emodin and Aloe lectins, are now used in cancer treatment <sup>(15)</sup>. *Aloe vera* contains 20 to 22 essential amino acids and 7 to 22 necessary amino acids for humans. It includes a wide variety of vitamins, including choline, vitamin B12, vitamin A (beta carotene), B-group vitamins, vitamin C and vitamin E <sup>(2,16,17)</sup> and is available in spray, gel, lotion, capsule, and liquid form <sup>(6)</sup> (Figure 1).

There are three layers in leaves (Figure 2). The outermost layer is a protective layer that is 15 to 20 cells thick and synthesizes carbohydrates and proteins. Aloe's active ingredients, therefore, anti-cancer and anti-inflammatory properties are due to anthraquinones and chromones. The following minerals are found in ALV:

- Minerals as nutritional additive <sup>(9)</sup>.
- Calcium: the concentration of calcium is 558.3 ppm, it is the primary component of bone and aids in controlling the contraction of the skeletal and cardiac muscles, which is necessary for healthy bone and tooth density.
- Copper: Biologically significant enzymes that include copper in their active sites accelerate the oxidation of ferrous iron to ferric iron because this is the fundamental role of copper in the body.
- Magnesium: used by nerves and muscle membranes used to help conduct electrical impulses.
- Potassium: regulates the acidic or alkaline levels of body fluid

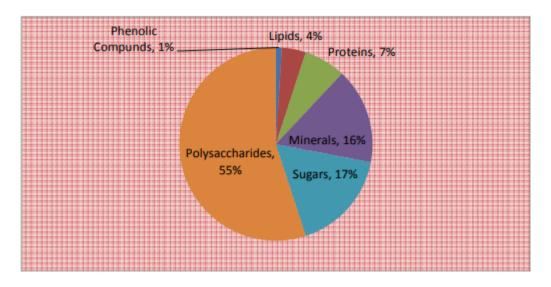


Figure 1. Chemical composition of Aloe vera gel<sup>(4)</sup>

- Zinc: contributes to protein, carbohydrate and fat metabolism).
- Chromium: required for the proper function of insulin, which in turn controls blood sugar levels <sup>(9, 18-20)</sup>.

Up to 99% of the water in the leaf gel's deepest layer. Amino acids, lipids, sterols, glucomannans

and vitamins are included in the leaf's interior layers.

In various studies, the bitter yellow latex of the pericyclic tubules in the outer layer of the leaves contains anthraquinone, hydroxyanthracene, and the glycosides aloin A and B in amounts ranging from 15% to 40% <sup>(21)</sup> (Figures 3 and 4).



Figure 2. Three cell layers are visible in the leaf's transverse section: a protective layer, a middle layer, and an inner layer, which is colorless <sup>(21)</sup>



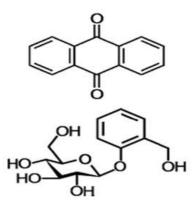


Figure 3. Structure of anthraquinone and structure of glycosides <sup>(21)</sup>

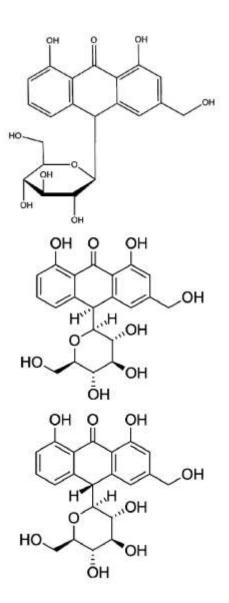


Figure 4. Structure of Aloin, Aloin A, Aloin B <sup>(21)</sup>



# *Aloe vera's* therapeutic actions 1. Anti-diabetic effects of Aloe extract

Reported on numerous low-dose streptozotocin-induced diabetes in mice, dietary administration of Aloe arborescence Miller components has anti-diabetic benefits. ALV leaf gel extract had positive effects on lipid profile status in rats with streptozotocin diabetes <sup>(22)</sup> (Figure 5).

#### 2. Pharmaceutical industry

It has been employed in the production of tablets and capsules as well as topical

applications including ointments and gel formulations <sup>(3)</sup>.

#### 3. Antioxidant activity and antitumor

The aqueous extract of ALV leaves naturally contains antioxidant components such as total phenols, flavonoids, ascorbic acid, carotene, and tocopherol. There was an increase in hemoglobin and a decrease in blood glucose and glycosylated hemoglobin levels. There is also a significant increase in reduced glutathione, superoxide dismutase, catalase, and glutathione peroxidase <sup>(24)</sup>.

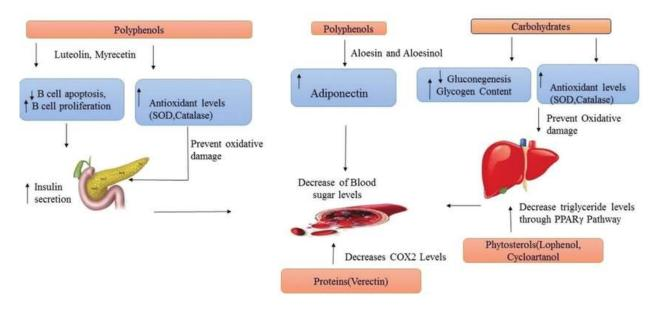


Figure 5. Aloe vera's mode of action in treating diabetes <sup>(23)</sup>

#### 4. Anti-inflammatory agent

*Aloe vera* decreases the formation of prostaglandin E2 from arachidonic acid by blocking the cyclooxygenase pathway. An innovative anti-inflammatory substance. Recently, a compound named C-glucosyl chromone was also identified from Aloe gel extracts <sup>(22)</sup>. Also, the *aloe vera* juice taken orally may be used to treat inflammation. It may also promote the synthesis of interferon-specific immune active proteins released by blood cells in response to viral infections <sup>(7)</sup>.

#### 5. Antiviral characteristics

Numerous scholarly investigations have demonstrated ALV gel is a potent antiviral drug, according to numerous scientific research. Purified aloe emodin has also been shown to be several scientific investigations have shown that ALV gel is a potent antiviral agent effective against inactivated viruses including the influenza virus and chicken pox virus in addition to the infectiousness of herpes simplex types I and II (10).



### 6. Antibacterial properties

Several ALV gel extracts were tested for their antibacterial effectiveness (methanol, ethanol, acetone, hexane, chloroform). The ALV gel activity (12) exhibits bactericidal against Escherichia coli, Staphylococcus aureus, and Salmonella typhi in addition to Pseudomonas aeruginosa, Streptoccocus pyogenes, Streptococcus faecalis, Mycobacterium fortuitum, Mycobacterium smegmati, and *Mycobacterium kans* <sup>(10)</sup>. ALV inner-leaf gel inhibited the Shigella and Streptococcus species in vitro <sup>(25)</sup>.

### 7. Arthritis

Juice from ALV is extremely beneficial with regard to the arthritis patients. Because of the presence of various enzymes, Aloe juice stimulates the immune system. It is a powerful anti-inflammatory agent, analgesic, and has the ability to accelerate cell growth, which allows it to repair arthritis-damaged tissue <sup>(25)</sup>.

# 8. In the management of coronary heart disease and atherosclerosis

One of the main causes of death in the western world is still coronary heart disease, which is brought on by an accumulation of blood fats (Lipids) in the lining of the arteries. Consuming Aloe gel may be advantageous because it lowers serum cholesterol, triglycerides and phospholipids, which seem to speed up the deposition of fatty substances in large and medium-sized arteries, including the coronary arteries of the heart. These studies have involved both human and animal subject, when elevated <sup>(19)</sup>.

#### Discussion

The traditional medicines made from plant extracts for medical treatment because they are often effective, generally safe, affordable, and have low side effects <sup>(26)</sup>. Plants must be chosen for their therapeutic potential and safety, and their use must be supported by scientific research in order to be used properly <sup>(27)</sup>. Numerous diseases, including cancer and



coronary heart disease, can be brought on by free radicals. The bioactive components found in many plant extracts, such as phenolic and flavonoids, have effective antioxidant activities and guard against free radical damage. The total phenolic and flavonoid concentrations in ALV leaf gel at various fertilization doses are as a result of the aforementioned factors <sup>(26)</sup>.

Pain is a typical sign of numerous medical conditions that suggests tissue injury. There are many different types of pain including musculoskeletal, migraine, acute pine, chronic pine, surgery pain, neuropathic pain and others. ALV -based therapies have been shown to hasten wound healing, lessen pain intensity in specific health issues compared to comparison groups, and enhance skin pigmentation <sup>(28)</sup>.

The study assessed the nutritional value of aloe leaves and explored if they might be used as edible leaves <sup>(29)</sup>.

# Conclusion

ALV is a promising plant with several biological benefits. Fruits and vegetables coated with ALV had lower superoxide ion, hydrogen peroxide  $(H_2O_2)$ , superoxide ion  $(O_2)$ , ion leakage, and soluble solids content while having higher acidity, anthocyanins, ascorbic acid, catalase (CAT) and superoxide dismutase levels. dismutase levels. (SOD) and ascorbate peroxidase (APX) activities.

Because ALV has the ability to absorb heavy metals and is utilized in polluted soil for treatment, residues of various heavy metals, including aluminum, tin, lead, and arsenic, were also found in the current study.

#### References

- Christaki EV, Florou-Paneri PC. *Aloe vera*: A plant for many uses. J Food, Agricult Environ. 2010; 8(2): 245-9.
- Sharma S. Chemical constitution, health benefits and side effects of *Aloe vera*. Indian J Res. 2015; 4(6): 9-10. doi: 10.3390/molecules13081599.
- **3.** Manvitha K, Bidya B. *Aloe vera*: A wonder plant its history, cultivation and medicinal uses. J Pharmacog Photochem. 2014; 2(5): 85-8.

- Pandey A, Singh S. Aloe vera: A systematic review of its industrial and ethno-medicinal efficacy. Int J Pharmaceut Res Allied Sci. 2016; 5(1): 21-33.
- Massoudi D, Alrashdi BM, Fouda MMA, et al. Aloe vera and wound healing: A brief review. Braz J Pharm Sci. 2022; 58: e20837. doi: org/10.1590/s2175-97902022e20837.
- **6.** Qadir MI. Medicinal and cosmological importance of Aloe vera. Int J Natur Ther. 2009; 2, 21-6.
- El-Shemy HA, Aboul-Soud MA, Nassr-Allah AA, et al. Antitumor properties and modulation of antioxidant enzymes' activity by Aloe vera leaf active principles isolated via supercritical carbon dioxide extraction. Curr Med Chem. 2010; 17(2): 129-38. doi: 10.2174/092986710790112620.
- **8.** Kumar KPS, Bhowmik D, Chiranjib, et al. Aloe vera: A potential herb and its medicinal importance. J Chem Pharm Res. 2010; 2(1): 21-9.
- Akev N, Can A, Sütlüpinar N, et al. Twenty years of research on Aloe vera. İstanbul Ecz Fak Derg/ J Fac Pharm Istanbul. 2015; 45(2): 191-215.
- 10. Mikołajczak N. Potential health benefits of Aloe vera. J Edu Health Sport. 2018. 8(9): 1420-35. Doi: 10.5281/zenodo.1434045.
- Hasan MU, Riaz R, Malik AU, et al. Potential of Aloe vera gel coating for storage life extension and quality conservation of fruits and vegetables: An overview. J Food Biochem. 2021; 45(4): e13640. doi: 10.1111/jfbc.13640.
- **12.** Arbab S, Ullah H, Weiwei W, et al. Comparative study of antimicrobial action of aloe vera and antibiotics against different bacterial isolates from skin infection. Vet Med Sci. 2021; 7(5): 2061-7. doi: 10.1002/vms3.488.
- **13.** Devi R, Madhusudan Y. Cosmeceutical applications of Aloe gel. Neut Prod Radiance. 2005; 4(4): 322-7.
- 14. Khaniabadi YO, Mohammadi MJ, Shegerd M, et al. Removal of Congo red dye from aqueous solutions by a low-cost adsorbent: activated carbon prepared from Aloe Vera leaves shell. Environ Health Eng Manag. 2017, 4(1): 29-35. doi 10.15171/EHEM.2017.05.
- **15.** Rajeswari R, Umadevi M, Rahale CS, et al. Aloe vera: The miracle plant its medicinal and traditional uses in India. J Pharmacog Phytochem. 2012; 1(4): 118-24.
- **16.** Amin K, Ozgen S, Selamoglu Z. Aloe vera: a miracle plant with its wide-ranging applications. Pharm Pharmacol Int J. 2018; 6(1): 1-2. doi: 10.15406/ppij.2018.06.00144.
- **17.** Mohammed MJ, Mohealdeen AS, Jameel AH, et al. The effect of *Aloe vera* gel on some physiological parameters in white female rats exposed to Bisphenol A. IOP Conf. Series: Earth Environ Sci.

2021; 735: 012015. doi: 10.1088/1755-1315/735/1/012015.

- Pawar SG, Kamble VM. quantitative assessment of mineral composition of Aloe vera (L.) Burm.f. leaves by ICP-MS and CHNS Analyzer. Int J Sci Res. 2015; 4(10).
- **19.** Zadeh JB, Kor NM. Component and application *Aloe vera* plant in medicine. Int J Adv Biol Biomed Res. 2014; 2(5), 1876-82.
- 20. Rajendran A, Narayanan V, Gnanavel I. Study on the analysis of trace elements in *Aloe vera* and its biological importance. J App Sci Res. 2007; 3(11): 1476-8.
- 21. Sahu PK, Giri DD, Singh R, et al. Therapeutic and medicinal uses of *Aloe vera*: A review. Pharmacol Pharm. 2013; 4: 599-610. doi: 10.4236/pp.2013.48086.
- **22.** Lanka S. A review on *Aloe vera*-the wonder medicinal plant. J Drug Deliv Therapeut. 2018; 8(5-s): 94-9. doi: http://dx.doi.org/10.22270/jddt.v8i5-s.1962.
- **23.** Babu SN, Noor A. Bioactive constituents of the genus Aloe and their potential therapeutic and pharmacological applications: A review. J App Pharmaceut Sci. 2020; 10(11): 133-45. doi: 10.7324/JAPS.2020.101118.
- 24. Raksha B, Pooja S, Babu S. Bioactive compounds and medicinal properties of Aloe vera L.: An update. J Plant Sci. 2014; 2(3): 102-107. doi: 10.11648/j.jps.20140203.11.
- **25.** Nandal U, Bhardwaj RL. Aloe vera for human nutrition, health and cosmetic use A review. Int Res J Plant Sci. 2012; 3(3): 38-46.
- 26. Chowdhury T, Chowdhury AH, Qingyue W, et al. Nutrient uptake and pharmaceutical compounds of Aloe vera as influenced by integration of inorganic fertilizer and poultry manure in soil. Heliyon. 2021; 7(7): e07464. doi: https://doi.org/10.1016/j.heliyon.2021.e07464
- 27. Moura JL, Coelho CA, Damascena GM, et al. *Aloe vera* as vehicle to mineral trioxide aggregate: study in bone repair. Rev Odontol UNESP. 2014; 43(5): 299-304. Doi: http://dx.doi.org/10.1590/rou.2014.048
- 28. Rozani M, Kusbaryanto. Efficacy Aloe vera In treatment: A literature review. J Complement Med Alter Healthcare. 2019; 10(1). doi: 10.19080/JCMAH.2019.10.555776.
- **29.** Yadeta AT. Food applications of Aloe species: A Review. J Plant Sci Phytophol. 2022; 6: 24-32. doi: 10.29328/journal.jpsp.1001070.

E-mail: <u>haibi.83.89.83@nahrainuniv.edu.iq</u> Received Feb. 5<sup>th</sup> 2023 Accepted June 22<sup>nd</sup> 2023

